

# **Analytical Report of Endorsed Families**

**December 2021** 

# **Introduction**

The report reflects the most important data of approved households, including economic, social and demographic information.

The data was obtained from Tkiyet Um Ali database.





# Endorsed Families Analysis



#### **Endorsed Families**



21,500

#### **Endorsed Individuals**



97,229

## **Military Retiree HHs**



46 0.21%

#### **Civil Retiree HHs**



145 0.67%

## **Elderly HHs**



4,420 20.56%

## **Endorsed Orphans**



3,482 4.60% Endorsed Children Under 18

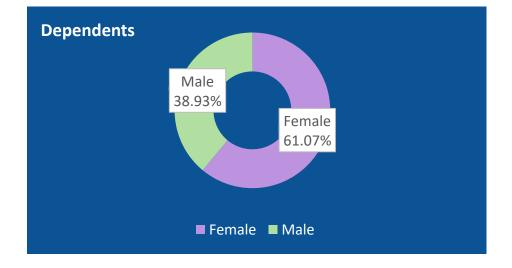


69.85%

**Endorsed Children Enrolled in Schools** 



38,934 51.41%







Number of HHs who are suffering from different diseases 11,682 HHs (54.34%)



Number of HHs who are suffering from physical disabilities 433 HHs (2.01%)



Number of HHs who are suffering from mental disabilities 371 HHs (1.73%)



# Dependents Health Status—





Number of HHs who are suffering from different diseases 6,251 HHs (8.25%)



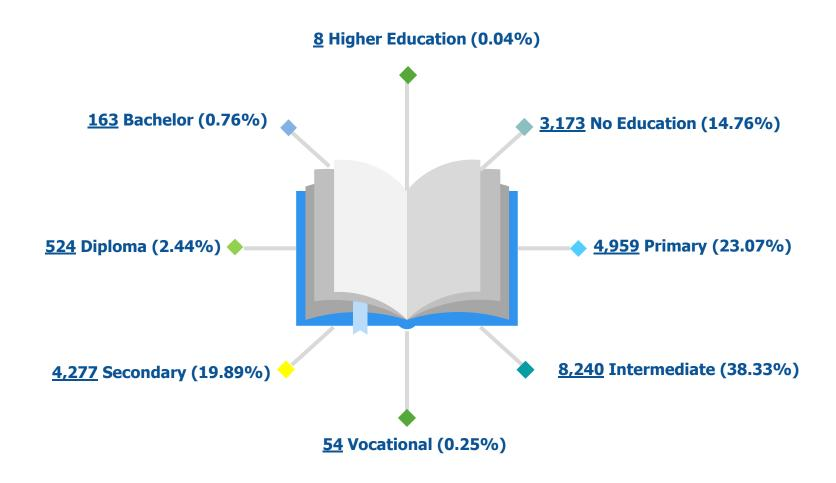
Number of HHs who are suffering from physical disabilities 388 HHs (0.51%)



Number of HHs who are suffering from mental disabilities 338 HHs (0.45%)







# Dependents Educational Level—



- No Education 1,839 Deponents (2.43%)
- Under School Age 13,828 Deponents (18.26%)
- Preschool 1,015 Deponents (1.34%)
- Primary 25,788 Deponents (34.05%)
- Intermediate 20,362 Deponents (26.89%)

- Vocational 123 Deponents (0.16%)
- Secondary 10,303 Deponents (13.61%)
- Diploma 1,022 Deponents (1.35%)
- Bachelor 1,427 Deponents (1.88%)
- Higher Education
  14 Deponents (0.02%)

Training Diploma
5 Dependents (0.01%)

## **Children Enrolled in Schools**

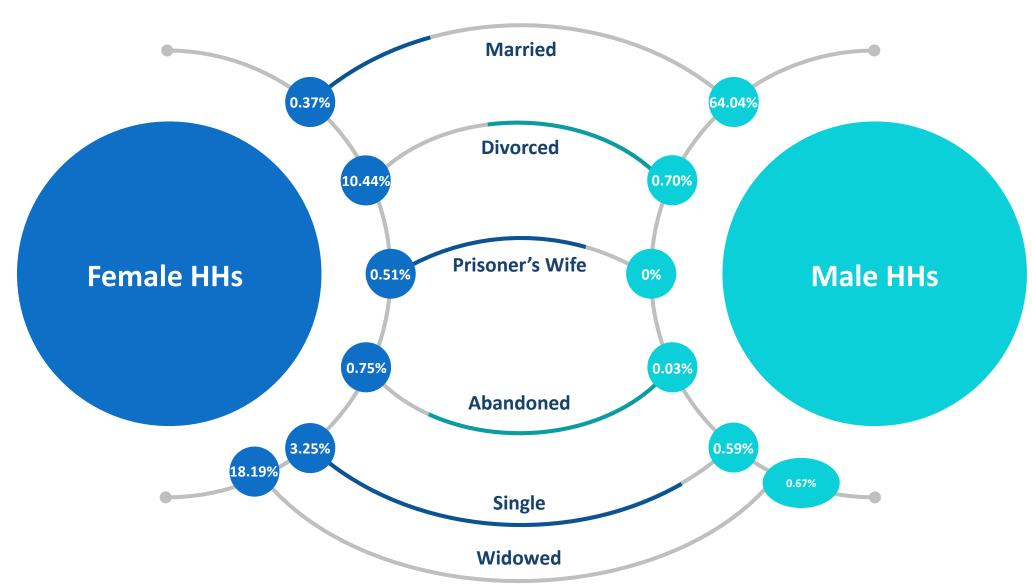


- School Drop-outs 1,607 Dependents (2.12%)
- Preschool 828 Dependents (1.09%)
- Primary22,558 Dependents (29.79%)
- Intermediate
  12,979 Dependents (17.14%)
- **Vocational 71 Dependents (0.09%)**



- Secondary
  3,343 Dependents (4.41%)
- Diploma235 Dependents (0.31%)
- Bachelor
  987 Dependents (1.30%)
- Higher EducationDependents (0.01%)
- Training DiplomaDependents (0.01%)





# -HHs Age Groups

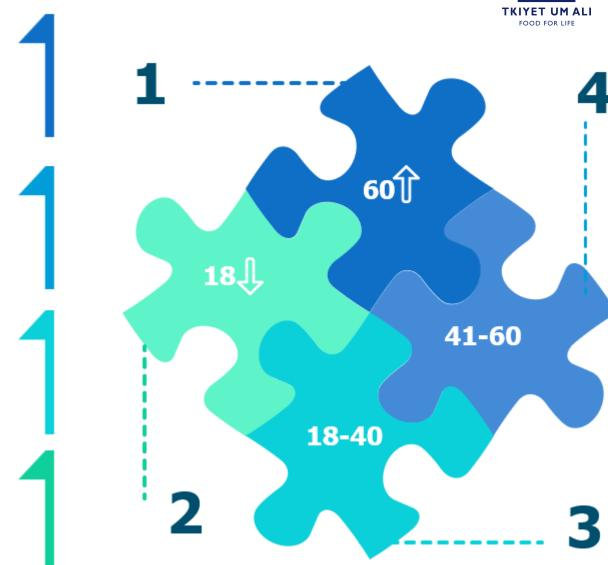












# -Monthly Net Income/ Capita



Below Zero

7,476 HHs (34.77%)

14-20 JOD

794 HHs (3.69%)

0-5 JOD

3,797 HHs (17.66%)

20-24 JOD

11 HHs (0.05%)

5-10 JOD

6,133 HHs (28.53%)

24-28 JOD

11 HHs (0.05%)

10-14 JOD


3,215 HHs (14.95%)

28 JOD or more

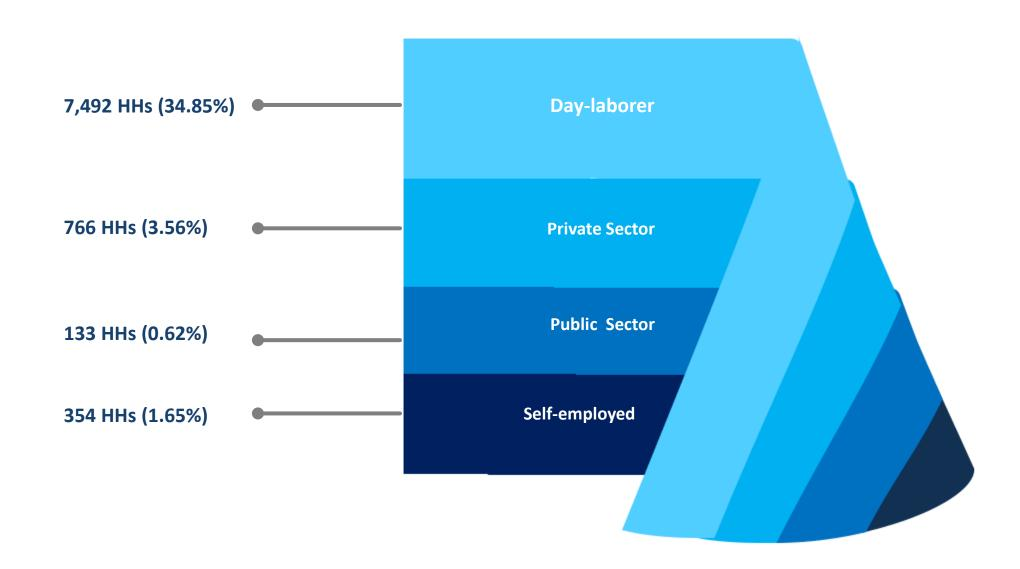
63 HHs (0.29%)



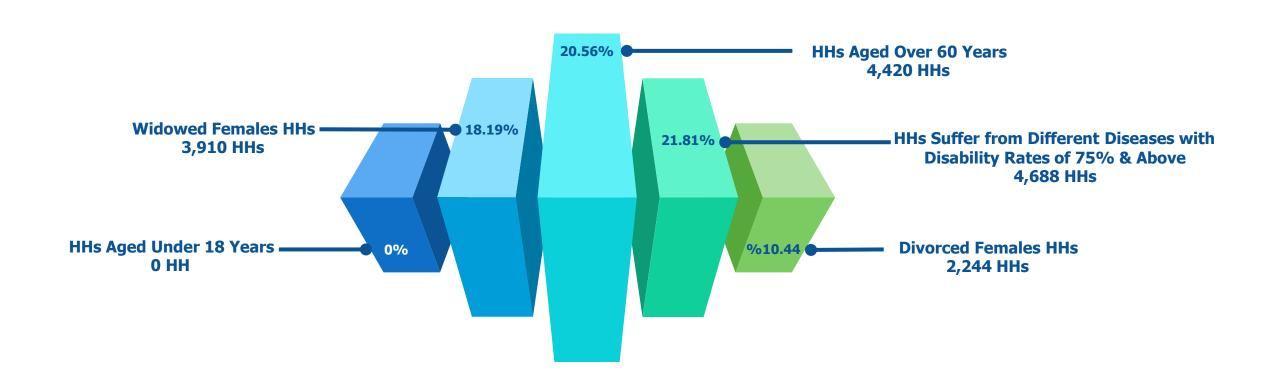




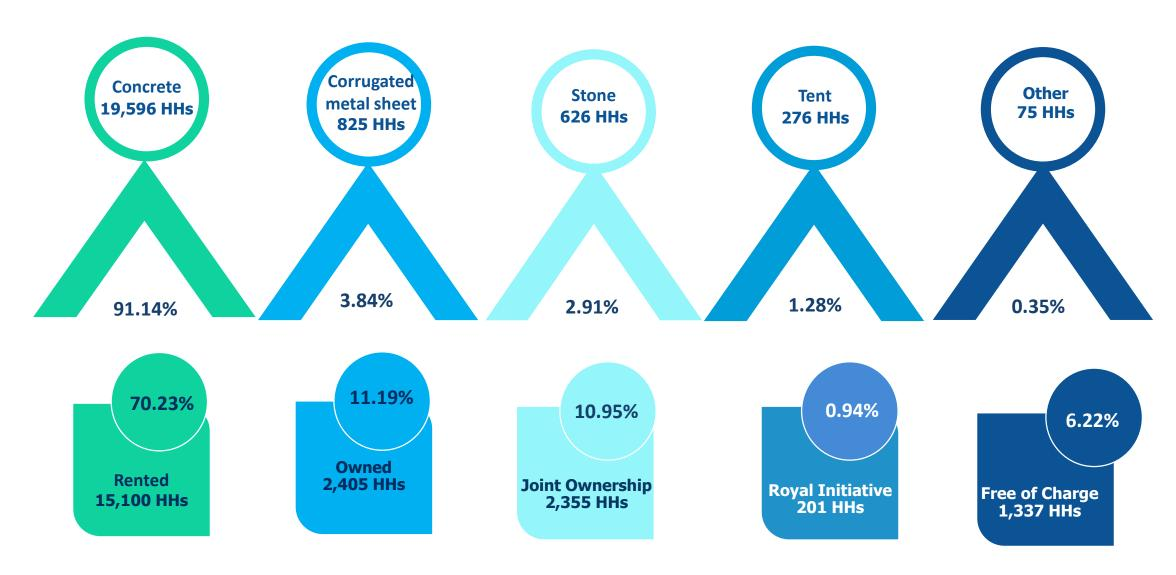












## **Endorsed Families in Badia**

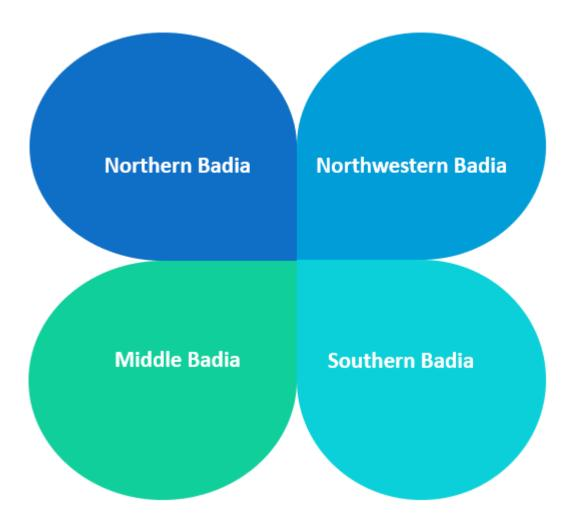


Northern Badia 227 HHs (1.06%)

Northwestern Badia 378 HHs (1.76%)

Middle Badia 370 HHs (1.72%)

Southern Badia 412 HHs (1.92%)



# **Endorsed Families in Areas of Developmental Specificity-**



# 6,270 Endorsed Families 29.16%

#### **Amman**

(Al Jizah)

**160 Families (0.74%)** 

## Mafraq

(Khaldiyah— Sabha — Um Al Qutain — Sama Alsarhan — Badiah Shamaliyah - Badia Gharbiyah — Um El Jimal — Deir El Kahef — Salhieh -Ruwaished)

1,432 Families (6.66%)

## **Jerash**

(Barma)

88 Families (0.41%)

## **Irbid**

(Ramtha)

355 Families (1.65%)

### Karak

(Ghour Al Mazraa– Al Qatrana – Ghour Al Safi)

**192 Families (0.89%)** 

## Ajloun

(Arjan)

**56 Families (0.26%)** 

## Zarqa

(Russeifa – Berein - Dlail)

1,721 Families (8.01%)

#### Ma'an

(Qasabet Ma'an— Ail — Mraigha — Jafr — Udhruh — Al Husainiyah)

455 Families (2.12%)

#### Madaba

(Theiban)

68 Families (0.32%)

## Balqa

(Ein Al Basha – Deir Alla – Shouneh Janubiyah)

1,486 Families (6.91%)

#### **Tafileh**

(Hasa - Bsaira)

**100 Families (0.47%)** 

## Aqaba

(Dieseh – Quaira – Wadi Araba)

**157 Families (0.73%)** 

# - Endorsed Families in Palestinian Refugee Camps -



	Camp	Jordanian HHs	Palestinian HHs	Total	Percentage
Amman	Amman New Camp/ Wehdat	8	2	10	%0.05
	Jabal Al Hussein	212	19	231	%1.07
	Talbiyeh	30	2	32	%0.15
	Prince Hasan Quarter/ Jabal Al Naser	57	0	56	%0.27
Zarqa	Zarqa	67	2	69	%0.32
	Marka/Hittein	265	60	325	%1.51
Balqa	Baqa'	206	7	213	%0.99
Irbid	Irbid	275	2	277	%1.29
	Husun/Azmi Al Mufti	187	0	187	%0.87
Jerash	Souf	108	4	112	%0.52
	Jarash/Gaza	29	183	212	%0.99

# - Geographic Distribution -

Governorate	Number of Families	Endorsement Percentage	
Amman	6,289	29.25%	
Zarqa	3,778	17.57%	
Balqa	1,856	8.63%	
Madaba	598	2.78%	
Irbid	4,662	21.68%	
Mafraq	989	4.60%	
Jerash	801	3.73%	
Ajloun	446	2.07%	
Karak	742	3.45%	
Tafileh	263	1.22%	
Ma'an	415	1.93%	
Aqaba	661	3.07%	

